

## (KM) Gies College of Business Energy Report 2020

The purpose of this report is to:

\*Provide Information concerning energy cost

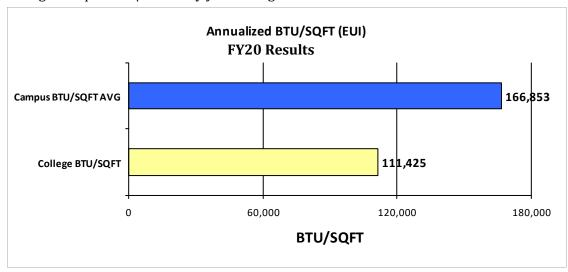
\*Track your energy utilization compared to prior periods

Campus Energy Utility Index (EUI) is calculated by deriving the total BTUs consumed by

College Comparison | Currently your college utilizes

33.22%

LESS Energy than the Campus average.



net assignable square feet for vour college.	
EUI Rankings by UIUC Building Type	
Building Type	Avg of BTU_PER_SQFT
Recreation/Athletic Center/Gymnasium	335,758.78
Medical Office/Clinic	293,505.43
Laboratory	212,882.62
Classrooms/Educational/Library	174,547.77
Office	173,283.46
Dormitory/Ward	95,832.73
Source: F&S Energy Billing System	

CY\_GSF % Change\_GSF 2.16% 259,982.76 PY GSF 254,481.25

MORE Gross Square Feet Then The Prior Year.

\*The energy index combines natural gas (therms), chilled water (MBtu), Steam (Klbs), electricity (KWh) into a single measurement.

\$<mark>559,92</mark>6

11,425

2020

Comparing last year's usage to this year's usage you have utilized

545,081

07,69

2018

14,241

2019

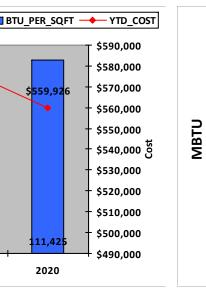
**College Comparison** 

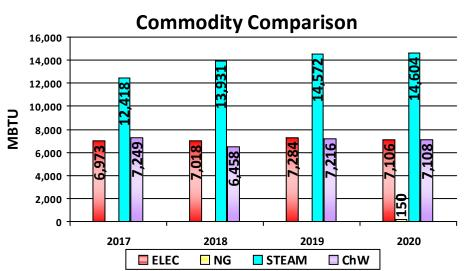
\$525,133

92,231

2017

LESS energy than the prior year. 0.36%





Printed: 7/31/2020

120,000

100,000

80,000

60,000

40,000

20,000

0

BTU PER SQFT

Business Applications Database: Sourced from EBS and ARCHIBUS