

(LC) Veterinary Medicine Energy Report 2020

The purpose of this report is to:

*Provide Information concerning energy cost

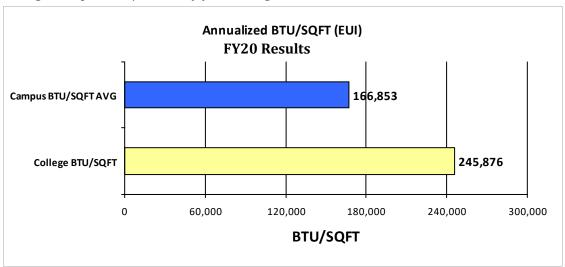
*Track your energy utilization compared to prior periods

Campus Energy Utility Index (EUI) is calculated by deriving the total BTUs consumed by

College Comparison | Currently your college utilizes

47.36%

MORE Energy than the Campus average.



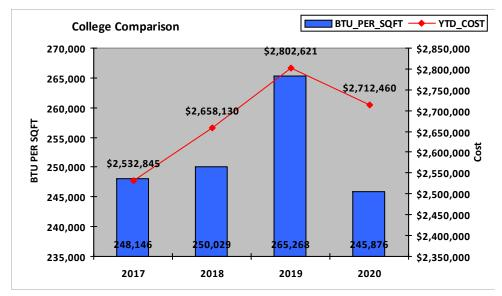
Avg of BTU_PER_SQFT
335,758.78
293,505.43
212,882.62
174,547.77
173,283.46
95,832.73

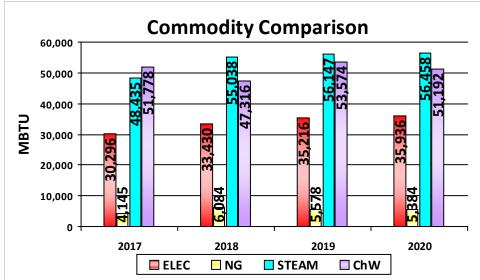
CY_GSF 605,876.91 PY_GSF 567,408.62 % Change_GSF 6.78% MORE Gross Square Feet Then The Prior Year.

*The energy index combines natural gas (therms), chilled water (MBtu), Steam (Klbs), electricity (KWh) into a single measurement.

Comparing last year's usage to this year's usage you have utilized

1.03% LESS energy than the prior year.





Printed: 7/31/2020

Business Applications Database: Sourced from EBS and ARCHIBUS