

(LF) Public Safety Energy Report 2020

The purpose of this report is to:

*Provide Information concerning energy cost

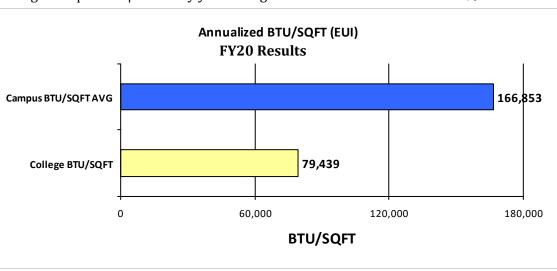
*Track your energy utilization compared to prior periods

Campus Energy Utility Index (EUI) is calculated by deriving the total BTUs consumed by

College Comparison | Currently your college utilizes

52.39%

LESS Energy than the Campus average.



Avg of BTU_PER_SQFT
335,758.78
293,505.43
212,882.62
174,547.77
173,283.46
95,832.73

% Change_GSF 15.94%

CY_GSF 148,900.77 PY_GSF 177,140.24

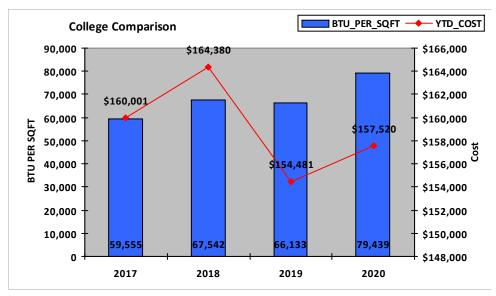
LESS Gross Square Feet Then The Prior Year.

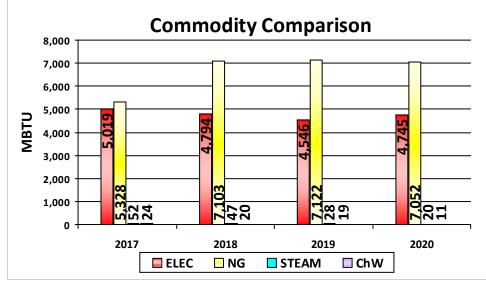
*The energy index combines natural gas (therms), chilled water (MBtu), Steam (Klbs), electricity (KWh) into a single measurement.

Comparing last year's usage to this year's usage you have utilized

0.97%

MORE energy than the prior year.





Printed: 7/31/2020

Business Applications Database: Sourced from EBS and ARCHIBUS