

(LL) School of Social Work Energy Report 2020

The purpose of this report is to:

*Provide Information concerning energy cost

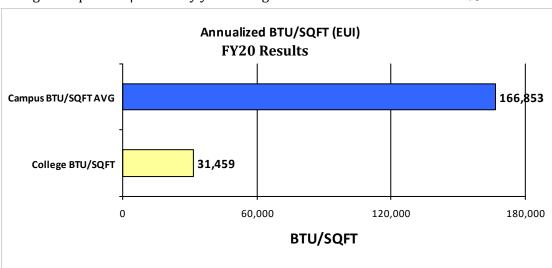
*Track your energy utilization compared to prior periods

Campus Energy Utility Index (EUI) is calculated by deriving the total BTUs consumed by

College Comparison | Currently your college utilizes

81.15%

LESS Energy than the Campus average.



EUI Rankings by UIUC Building Type	
Building Type	Avg of BTU_PER_SQFT
Recreation/Athletic Center/Gymnasium	335,758.78
Medical Office/Clinic	293,505.43
Laboratory	212,882.62
Classrooms/Educational/Library	174,547.77
Office	173,283.46
Dormitory/Ward	95,832.73
Source: F&S Energy Billing System	

CY_GSF 51,025.18

PY_GSF 52,988.23

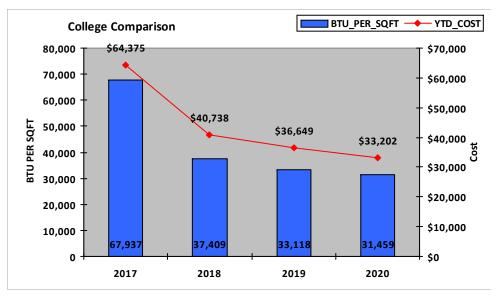
% Change_GSF 3.70%

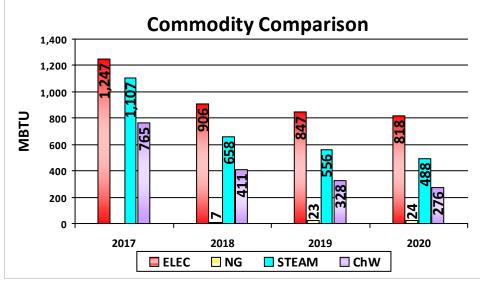
LESS Gross Square Feet Then The Prior Year.

Comparing last year's usage to this year's usage you have utilized

8.53%

LESS energy than the prior year.





Printed: 7/31/2020

Business Applications Database: Sourced from EBS and ARCHIBUS

^{*}The energy index combines natural gas (therms), chilled water (MBtu), Steam (Klbs), electricity (KWh) into a single measurement.