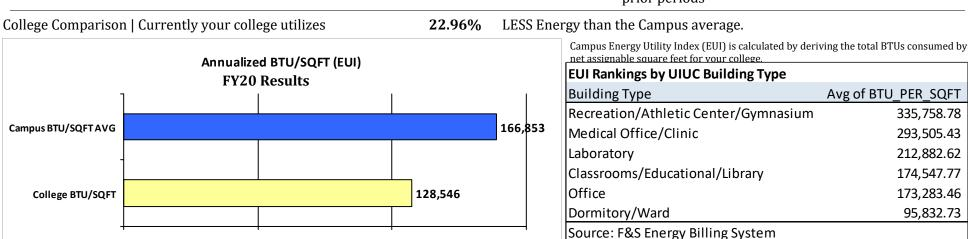
(LP) School of Information Sciences Energy Report 2020

Facilities and Services **Utilities and Energy** Services

0

The purpose of this report is to: *Provide Information concerning energy cost *Track your energy utilization compared to

prior periods



CY GSF 60,148.74 PY GSF 54,669.44 % Change GSF 10.02%

Avg of BTU PER SQFT

335,758.78

293,505.43

212,882.62

174.547.77

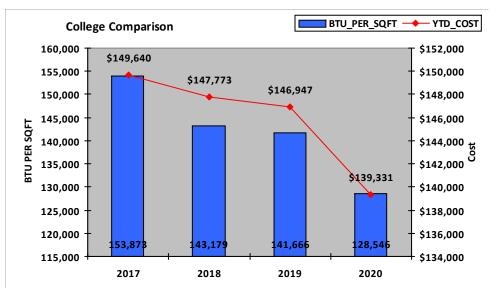
173,283.46

95,832.73

MORE Gross Square Feet Then The Prior Year.

*The energy index combines natural gas (therms), chilled water (MBtu), Steam (Klbs), electricity (KWh) into a single measurement.

120,000



Comparing last year's usage to this year's usage you have utilized

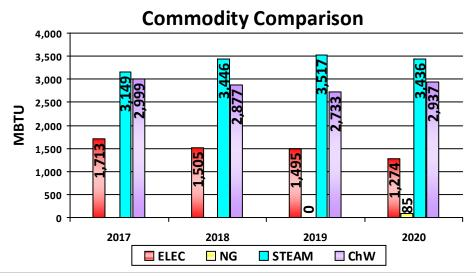
60,000

BTU/SQFT

LESS energy than the prior year.

180,000

0.17%



Printed: 7/31/2020 **Business Applications Database: Sourced from EBS and ARCHIBUS**