

## (NT) Technology Services Energy Report 2020

The purpose of this report is to:

\*Provide Information concerning energy cost

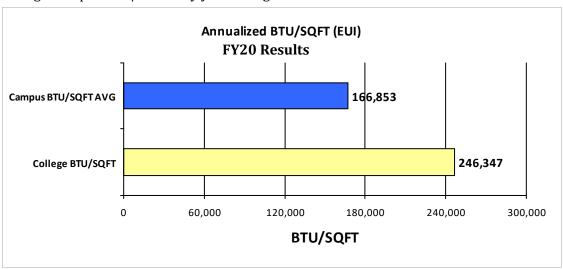
\*Track your energy utilization compared to prior periods

Campus Energy Utility Index (EUI) is calculated by deriving the total BTUs consumed by

College Comparison | Currently your college utilizes

**47.64%** MORE I

MORE Energy than the Campus average.



Avg of BTU_PER_SQFT
335,758.78
293,505.43
212,882.62
174,547.77
173,283.46
95,832.73

267,575.20

% Change GSF 2.69%

274,772.98

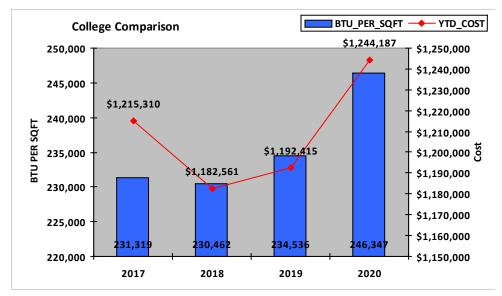
MORE Gross Square Feet Then The Prior Year.

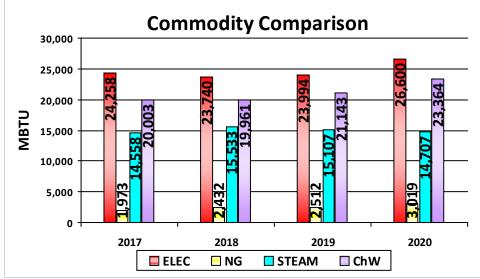
PY GSF

Comparing last year's usage to this year's usage you have utilized

**7.86%** MORE energy than the prior year.

CY\_GSF





Printed: 7/31/2020

Business Applications Database: Sourced from EBS and ARCHIBUS

<sup>\*</sup>The energy index combines natural gas (therms), chilled water (MBtu), Steam (Klbs), electricity (KWh) into a single measurement.